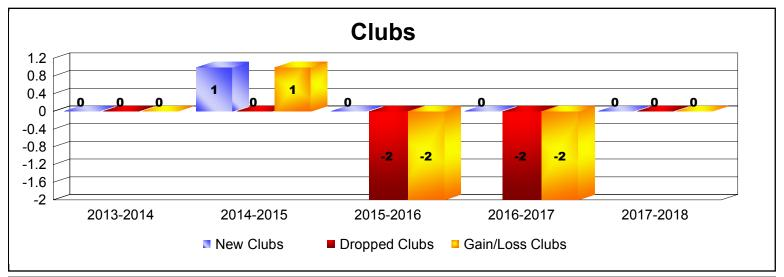
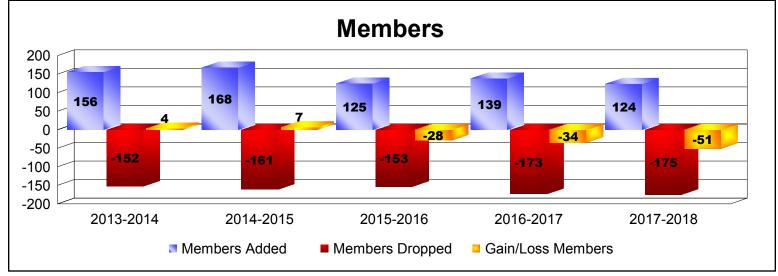
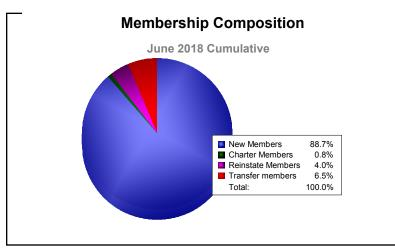
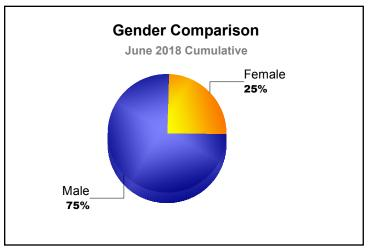
District A 4 ONTARIO As of June 2018 Cumulative

Year	New Clubs	Dropped Clubs	Gain/ Loss Clubs	New Members	Charter Members	Reinstate Members	Transfer Members	Total Member Added	Total Members Dropped	Gain/ Loss Members
2013-2014	0	0	0	131	1	12	12	156	-152	4
2014-2015	1	0	1	132	22	6	8	168	-161	7
2015-2016	0	-2	-2	97	10	9	9	125	-153	-28
2016-2017	0	-2	-2	117	3	7	12	139	-173	-34
2017-2018	0	0	0	110	1	5	8	124	-175	-51
Average	0	-1	-1	117	7	8	10	142	-163	-20









MBR0065 Page 1 of 2 8/27/2018 9:21:36AM

District A 4 QUEBEC As of June 2018 Cumulative

Year	New Clubs	Dropped Clubs	Gain/ Loss Clubs	New Members	Charter Members	Reinstate Members	Transfer Members	Total Member Added	Total Members Dropped	Gain/ Loss Members
2013-2014	0	-1	-1	22	0	0	0	22	-15	7
2014-2015	0	0	0	16	0	1	0	17	-18	-1
2015-2016	0	0	0	13	1	0	0	14	-13	1
2016-2017	0	0	0	8	1	0	0	9	-22	-13
2017-2018	0	-1	-1	22	1	2	0	25	-39	-14
Average	0	0	0	16	1	1	0	17	-21	-4

